## **RESULTS OF ONLINE SURVEY**

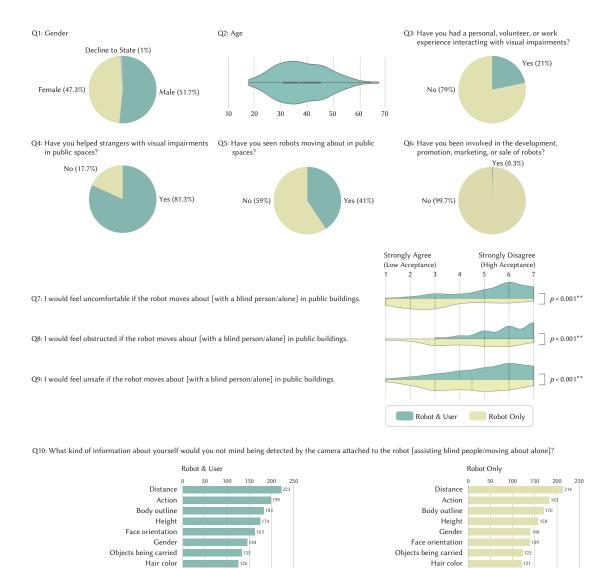


Fig. 1. Results of Q1–Q10. p: p-value of the Wilcoxon signed-rank test done on each question (\*\* indicates the significance found at the levels of 0.01).

Ethnicity Face

Facial expression

None of the above

(If you know the user) Your name

All information about me

(If you do not know the user) Your name

Age

Ethnicity

Facial expression

All information about me

None of above 15

(If you know the user) Your name

(If you do not know the user) Your name

Age Face

1

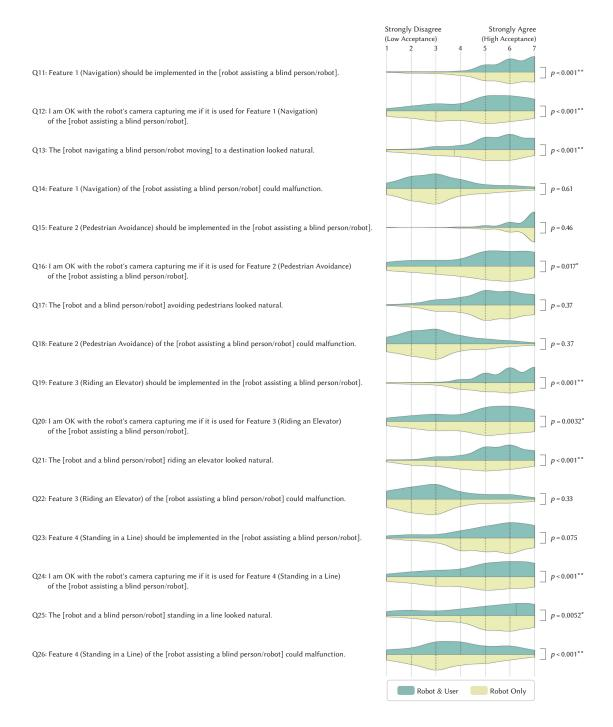


Fig. 2. Results of Q11–Q26. p: p-value of the Wilcoxon signed-rank test done on each question p: p-value of the Wilcoxon signed-rank test done on each question (\* and \*\* indicate the significance found at the levels of 0.05 and 0.01, respectively).

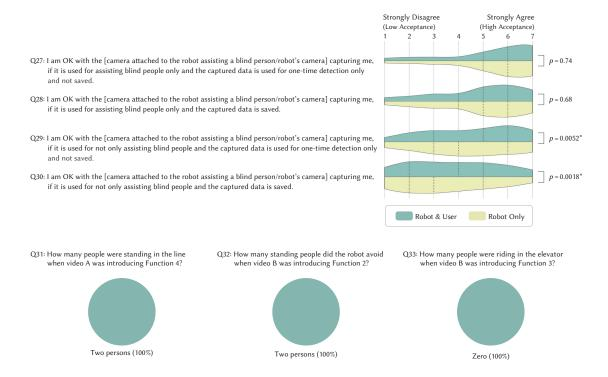


Fig. 3. Results of Q27–Q33. p: p-value of the Wilcoxon signed-rank test done on each question (\* and \*\* indicate the significance found at the levels of 0.05 and 0.01, respectively).